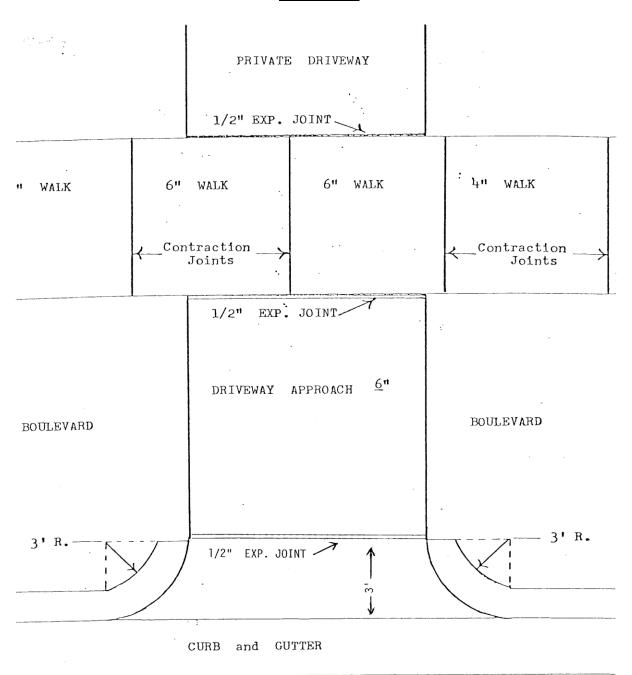
## CITY OF SILVER BAY DRIVEWAY APPROACH PERMIT APPLICATION

License Fee:			
Owner:			
Address:			
Phone:			
Legal Description:	Block	Lot	Division
Type of Request:	Approval	of Plan	Undue Hardship Variance
Description of Reque Sketch proposed dri attached example for	veway approach	on the BACK	of this form showing the following (S
<ol> <li>Location of p</li> <li>Location of si</li> <li>Location of d</li> <li>Location of e</li> <li>Curb and gutt</li> <li>Dimensions of</li> <li>Indicate North</li> </ol>	idewalk riveway approach xpansion joints er of above items	1	
FEE ENCLOSED: \$			
the attached Drivewa	y Approach Spec		
APPLICANT'S SIG	NATURE		DATE
	(	OFFICE USE ON	NLY
Date Filed:			
Denied			
Approved by	the Street Super	rintendent	
on		subject to the fol	ollowing conditions:
PERMIT NUMBER:			

## **EXAMPLE**



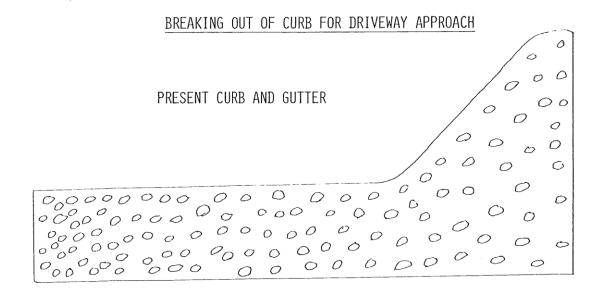
STREET

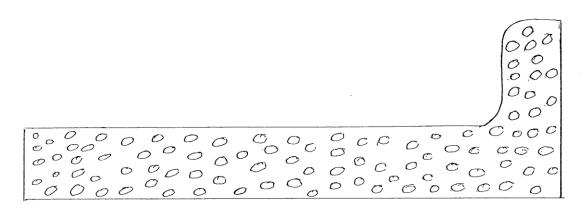
## DRIVEWAY APPROACH SPECIFICATIONS

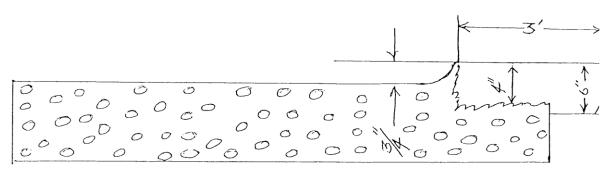
(Revised 1979)

- A. All approaches constructed shall be constructed with either:
  - 1. Concrete at least six (6) inches in depth, or at least twenty-five hundred (2,500) pounds test according to accepted cement standards, reinforced with wire to be at least 6' x 6' x 10' x 10'; or,
  - 2. Blacktop at least three (3) inches in depth which shall be of a tailings mix in compliance with State of Minnesota specifications on file in the City Clerk's Office, or an aggragate mix consisting of 2361 fine mix, 1 ½" thick 3/8" maximum, 8% bitumen content (7 to 10 range) and 100 – 200 penetration AC-1 asphalt cement. The paver laid hot mix must be steel-wheel rolled and contain 3145 mineral fiber to achieve maximum density, but mineral filler not to exceed 5% of total aggragate.
- B. The length of the approach must extend all the way from the edge of the asphalt roadbed across the boulevard to the public sidewalk. The edge of the approach where it meets the sidewalk and the curb must be feathered to leave a smooth surface.
- C. The minimum width of the approach must be ten (10) feet and the maximum width sixteen (16) feet. Commercial driveways to be a maximum of twenty-two (22) feet.
- D. All driveways constructed shall have an expansion joint of at least ½" x 6" placed between the driveway and the public sidewalk. No variance for this provision will be allowed.
- E. No overlay of any kind shall be allowed over City sidewalks.
- F. No curb alteration or approach construction shall be permitted which will interfere with the flow of drainage water.
- G. Where the blacktop overlay will be on an existing concrete driveway, the concrete must be swept clean of all loose material and a tack coat sprayed on prior to the overlay.
- H. When it is necessary to break out the curb, the driveway approach must be concrete for a distance of a minimum of three (3) feet from the beginning of the broken out area.

I.	when the curb is not broken ou	t, the driveway approach may be either concrete or blacktop.
Dated	this 9 <sup>th</sup> day of July, 1979.	
		/s/ Melvin W. Koepke Melvin W. Koepke, Mayor
	EST: ward J. Arola rd J. Arola, City Clerk	







NOTE: BROKEN OUT AREA MUST BE REPLACED WITH CONCRETE AND EXTEND BEYOND PRESENT CURB THREE (3) FEET.